VACUUM CUPS WITH SUPPORTS



These traditional cup-shaped vacuum cups are suited for gripping and handling small objects with flat, slightly concave or convex surfaces.

This range of widely used cups has diameters ranging from 4 to 9 mm and are normally available in standard compounds: natural para rubber N, oilresistant rubber A and silicone S.

They can be cold fitted with no adhesive onto a nickel-plated brass support.

The support has been specially shaped to perfectly fit with the vacuum cup and is equipped with a male threaded pin to facilitate fastening to the automation.

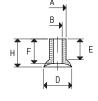
These cups are extremely easy to replace; simply request the cup indicated in the table in the desired compound when requesting the spare part. Cups in special compounds, listed on pg. 31, and supports in different materials can be provided upon request in minimum quantities to be defined in the order.





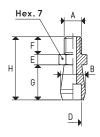
VACUUM CUPS

Item	Force Kg	Volume mm³	A Ø	B Ø	D Ø	E	F	Н
01 04 10 *	0.03	16	3	1.5	4	6.0	7.0	7.5
01 05 10 *	0.05	23	3	1.5	5	6.0	7.0	8.0
01 06 10 *	0.07	26	3	1.5	6	6.0	7.0	8.0
01 07 07 *	0.10	40	5	2.0	7	6.0	6.0	7.0
01 08 10 *	0.12	66	5	2.5	8	6.0	7.0	8.0
01 09 07 *	0.15	56	5	2.0	9	5.5	6.0	7.0



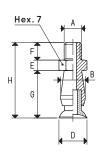
SUPPORTS

Item	A Ø	B Ø	D Ø	E	F	G	Н	Support material	For vacuum cup item	Weight g
00 08 01	M5	7	2.90	3	5	10	18	brass	01 04 10 01 05 10 01 06 10	4
00 08 02	M5	7	4.75	3	5	10	18	brass	01 07 07 01 08 10 01 09 07	4



VACUIUM CUP WITH SUPPORT

VACOUNCOI WITH SOIT ORT											
Item	Force Kg	A Ø	B Ø	D Ø	E	F	G	Н	Vacuum cup item	Support item	Weight g
08 04 10 *	0.03	M5	7	4	3	5	13.0	21.0	01 04 10	00 08 01	4
08 05 10 *	0.05	M5	7	5	3	5	13.5	21.5	01 05 10	00 08 01	4
08 06 10 *	0.07	M5	7	6	3	5	13.5	21.5	01 06 10	00 08 01	4
08 07 07 *	0.10	M5	7	7	3	5	13.5	21.5	01 07 07	00 08 02	4
08 08 10 *	0.12	M5	7	8	3	5	13.5	21.5	01 08 10	00 08 02	4
08 09 07 *	0.15	M5	7	9	3	5	12.5	20.5	01 09 07	00 08 02	4



Note: The force of the vacuum cups indicated in the table represents 1/3 of the value of the theoretical force calculated at a level of vacuum of -75 KPa and a factor of safety 3. Transformation ratio: N (newton) = Kg x 9.81 (force of gravity) inch = $\frac{mm}{25.4}$; pounds = $\frac{g}{453.6}$ = $\frac{Kg}{0.4536}$ Adapters for GAS - NPT threading available on page Adapters for GAS - NPT threading available on page 1.130

^{*} Complete the code indicating the compound: A= oil-resistant rubber; N= natural para rubber; S= silicone

^{*} Complete the code indicating the compound: A= oil-resistant rubber; N= natural para rubber; S= silicone